Rubber compensators Design 1 + 2



123 Pleasant Ave. | Upper Saddle River, NJ 07458 | USA Toll Free. 1-800-217-3677 | Tel. 1-201-934-3300 Web. www.chemacinc.com | Email. Chemac@chemacinc.com

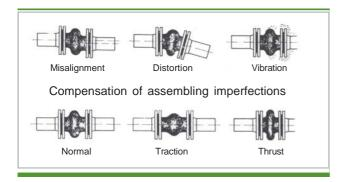
Design 1 with rotating flanges

Highly elastic pipe connectors

For all sectors of industry, apparatus and pipeline construction, power plants, shipbuilding, fuel pumps, heating, climate control and ventilation plants, etc.

Use:

Absorption of axial and radial expansion, noise, vibrations and oscillations



For subsidence of buildings and containers, assembling imperfections, for electrical insulation, for nearly total noise absorption in pipelines, domestic supply mains, heating systems, pump and motor connections.

Construction:

Smooth inside and out, high pressure-resistant textile fabric interlinings with moulded rubber stub end vulcanised on both sides, with embedded steel wire reinforcement that allows for accurate and complete adaption to the counterflange. Therefore no gaskets are necessary.

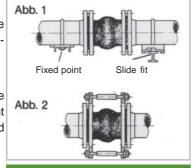
Flanges

Rotating, made from St 37 steel, galvanised, zinc-plated and chromatised; or high-grade steel, plastic, etc., bored in accordance with DIN, also available in special designs in accordance with ASA, BS, etc.

Installation instructions

Low inherent resistance allows a very simple installation (no additional tools necessary).

The pipelines are to be secured by a sufficient number of anchors (fixed points).



(Fig. 1) For axial expansion, our movement limiters (Fig. 2) serve a stroke-limiting function.

For lateral expansion absorption and for noise absorption, the movement limiters serve to relieve the load on the anchors.

Use:

For noise absorption, rubber compensators with movement limiters (Fig. 2) and a shorter overall length are generally recommended for installation.

A shorter installation is also recommended for expansion absorption at a traction and thrust of +/- 20 mm. The installation for other operating behaviours is based on the expansion absorption. However, under no circumstances should the overall length exceed 130 mm. In the event of low pressure and high suction operation, use a high-grade steel inner support ring.

Available in various rubber qualities

Туре	Surface (inner)	Surface (outer)
red	EPDM*	EPDM*
	for warm water, wastewa added acids and bases), ter (not suitable for media	water and drinking wa-
yellow	Perbunan*	Neoprene*
	for petroleum products, ping water with corrosion products.	
green	Hypalon*	Hypalon*
	specially designed for acid Pressure and temperat abrasiveness of the mediu	ure depending on the
	Special design with ultra heat-res	istant textile interlinings
	EPDM*	EPDM*
	for heating water, cooling v (up to 6 bar); temporarily Not suitable for drinking v ing oil	up to 130°C

^{*} Material code designation see "Material commonly used".

Special advantages:

Low inherent resistance, short installation length, excellent axial and radial expansion absorption and noise reduction.


When making an enquiry or placing an order, please indicate:

Expansion absorption:	+/-	 m m
Medium, operating pressur	e	 bar
Operating temperature		 °C

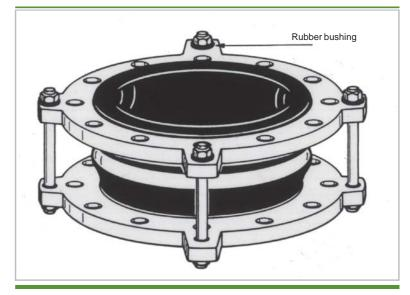
 $Kempchen\ Dichtungstechnik\ GmbH \cdot Tel.\ +49\ (0) 208\ 8482\ 0 \cdot Fax.\ +49\ (0) 208\ 8482\ 285 \cdot info@kempchen. de \cdot www.kempchen. de \cdot www.kemp$

123 Pleasant Ave. | Upper Saddle River, NJ 07458 | USA Toll Free. 1-800-217-3677 | Tel. 1-201-934-3300 Web. www.chemacinc.com | Email. Chemac@chemacinc.com

Design 1 with rotating flanges



Standard design with lose rotating flanges on both sides



Standard design with noise-absorbing movement limiters

Dimensions for Type 1 with standard steel flanges

Allowable loads for types yellow, green, red

Nomi width	DN			N 2501	Pressure operating test		Max.vacuum where L=normal		movement Total length**								
I.D. m m	I.D. in.	Nominal pressure PN	D m m	k m m	g m m	I m m	b m m	W m m	bar	Cold water bar	supporti without m WS	with	L Normal m m	L Thrust m m	Traction m m	lateral + mm	angular + °
25	1"	10 / 16	115	85	66	4 x 14	18	81	16	25	7		130	100	160	30	35
32	1 1/4"	10 / 16	140	100	66	4 x 18	18	81	16	25	7		130	100	160	30	35
40	1 ½"	10 / 16	150	110	70	4 x 18	19	86	16	25	6		130	100	160	30	35
50	2"	10 / 16	165	125	90	4 x 18	19	96	16	25	6		130	100	160	30	35
65	2 ½"	10 / 16	185	145	105	4 x 18	19	111	16	25	6	10	130	100	160	30	30
80	3"	10 / 16	200	160	116	8 x 18	21	122	16	25	5	10	130	100	160	30	30
100	4"	10 / 16	220	180	138	8 x 18	21	142	16	25	5	9	130	100	160	30	25
125	5"	10 / 16	250	210	165	8 x 18	21	168	16	25	3	8	130	100	160	30	25
150	6"	10 / 16	285	240	190	8 x 23	21	192	16	25	3	8	130	100	160	30	20
200	8"	10	340	295	250	8 x 23	26	252	16 *	25	2	8	130	100	160	30	15
250	10"	10	395	350	300	12 x 23	26	302	16 *	25	2	8	130	100	160	30	10
300	12"	10	445	400	350	12 x 23	26	354	16 *	25	2	8	130	100	160	30	10
400	16"	10	565	515	455	16 x 26	26	480	10	16	2	8	200	150	230	30	8
500	20"	10	670	620	555	20 x 26	28	580	10	16	2	8	200	150	230	30	6
600	24"	10	780	725	670	20 x 30	28	680	10	16	2	8	200	150	230	30	6

*) only for flsnges PN 16

Materials, dimensions and/or application conditions subject to change at any time.

Kempchen Dichtungstechnik GmbH · Tel. +49 (0)208 8482 0 · Fax. +49 (0)208 8482 285 · info@kempchen.de · www.kempchen.de

^{**)} Special installation length on request

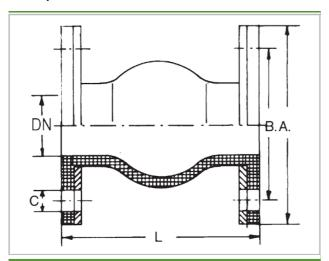
Rubber compensators Design 1 + 2



123 Pleasant Ave. | Upper Saddle River, NJ 07458 | USA Toll Free. 1-800-217-3677 | Tel. 1-201-934-3300 Web. www.chemacinc.com | Email. Chemac@chemacinc.com

Design 2

Kempchen rubber fabric compensators with an extremely robust design for use in pipeline construction, shipbuilding, aggregate and power plant construction. Due to the flow-favourable bulge, they may be used both horizontally and vertically.



In EPDM quality, these parts are especially hot-water resistant and suitable for installation in hot water plants.

Rubber inside: Suitable for carrying freshwater, cooling water, ocean water and hot water up to 120°C.

Interlining: Synthetic fibre, highly tear-proof and rot-re-

sistant

Rubber outside: Non-aging, oil and weather-proof, and par-

ticularly flame-resistant

Flanges: Backing flange and collar rings made from

St 37

Compensators are available upon request in NBR, chloroprene, EPDM (APTK), hypalon and drinking water design, with expansion limiters and teflon lining. Vacuum support rings can be inserted/incorporated; however, due to the construction of the compensators, these are not necessary in most cases.

Kempchen rubber fabric compensators in design 2 are characterised by their reliability and durability.

DN	overall length		Flange according to DIN 2632 PN 10						
I.	L 1	Nominal pressure	Outer-Ø (A)	Circle-Ø (B)	number of holes x Ø (C)				
175	180	6	315	270	8 x 23				
200	180	6	340	295	8 x 23				
225	180	4	370	325	8 x 23				
250	180	4	395	350	12 x 23				
300	185	4	445	400	12 x 23				
350	225	4	505	460	16 x 23				
400	225	4	565	515	16 x 27				
450	250	4	615	565	20 x 27				
500	250	4	670	620	20 x 27				
600	250	3,5	780	725	20 x 30				
700	250	3,5	895	840	24 x 30				
800	250	3,5	1015	950	24 x 33				
900	250	3	1115	1050	28 x 33				
1000	250	3	1230	1160	28 x 36				
1200	250	3	1455	1380	32 x 39				
1300	250	3	1575	1490	32 x 42				
1400	250	3	1675	1590	36 x 42				
1500	250	3	1785	1700	36 x 42				
1600	250	3	1915	1820	40 x 48				

Materials, dimensions and/or application conditions subject to change at any time.

Kempchen Dichtungstechnik GmbH · Tel. +49 (0)208 8482 0 · Fax. +49 (0)208 8482 285 · info@kempchen.de · www.kempchen.de



Rubber compensators Design 1 + 2



123 Pleasant Ave. | Upper Saddle River, NJ 07458 | USA Toll Free. 1-800-217-3677 | Tel. 1-201-934-3300 Web. www.chemacinc.com | Email. Chemac@chemacinc.com

Higher pressure ranges and flange designs in accordance with DIN for PN 6, PN 16 are available upon request. Different flange finishes, for instance zinc-plating, are also available.

Greater nominal diameter and differing installation lengths are available upon request.

The availability of large quantities of moulding material enables us to provide for special requests regarding installation length and special designs during manufacture. Please make any special requests when indicating flange dimensions, pressure range, temperature, expansion absorption, vacuum and installation length.

Kempchen rubber fabric compensators counteract axial expansion and radial displacement that may arise from fluctuations in temperature and shocks. Damages caused by improper installation can be avoided by observing the following installation instructions.

Following these instructions is essential for the proper function and long duration of your compensator.

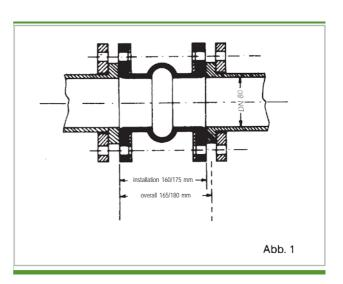
Assembling instructions

- Screw bolts may be placed on both sides. The head of the screw should point to the bellows of the compensator.
- 2. Tighten screws above the corner, keep the key inside, turn outside to avoid damaging the rubber bellows with the tools.
- Tighten the screws only moderately, as the rubber stup creates a good seal and excessively tight screws will crush the rubber stup.
- Make sure that the pipeline flange corresponds to the nominal diameter in the inner Ø (DN of the compensator = inner Ø); otherwise, please contact us.

Installation instructions

- Install rubber compensators in such a way as to allow inspection
- If possible, load rubber compensators in thrust mode. Greater elongation in operation condition requires preloading. Torsion is not permissible.
- 3. The distance from the anchor or pipe ducts may not exceed 3 x DN. Only 1 compensator between 2 fixed points.

- In the absence of a sufficient number of anchors, use the compensator design with a length-limiter to absorb reaction force. Length-limiters are always set at overall length.
- 5. Do not coat rubber compensators with paint.
- 6. Do not exceed the maximum allowable temperature stress (including external radiation heat).



 $Kempchen\ Dichtungstechnik\ GmbH\cdot Tel.\ +49\ (0) 208\ 8482\ 0\cdot Fax.\ +49\ (0) 208\ 8482\ 285\cdot info@kempchen. de\cdot www.kempchen. de\cdot www.k$

